


TRLR85US

MQ POWER Tandem Axle Trailer



TRLR85US Technical Data				
Gross Vehicle Weight Rating (GVWR) — 8,000 lbs. (3,629 kg) Tire Size — ST225/75D15 LR-D				
Gross Axle Weight Rating (GAWR) — 4,500 lbs. /2,041 kg (ea.)	Wheel Bolt Pattern — 6 Lug			
Actuator Rating — 12,500 (5,670 kg)	Tire Load Rating — 2,540 lbs/1152 kg (ea.)			
Coupler Rating — See coupler options on back page.	Dimensions (LxWxH) — See back page			

STANDARD TRAILER EQUIPMENT

- Fits MQ Power Generator Models DCA70USXF and DCA85USJ
- Tandem-axle Design with Torsion Type Suspension
- H.D. Welded Steel Frame Construction
- Structural Channel for Generator Mounting and Support
- Replaceable, Bolt-on Hydraulic Brake Actuator
- Surge Hydraulic-actuated Drum Brakes (all axles)
- Hydraulic Uni-servo Drum Brakes with Free-backing Plates 10-inch Cluster
- D.O.T. Steel Brake Lines, Brass Tees and Rubber Hydraulic Brake Hoses
- 4-hole Channel Allows 3-position, Adjustable Coupler Height; 4-inches O/A

- Tongue Mounted Swivel Jack with Flat Disc-foot (rated 3,000 lbs/1361 kg lift)
- Replaceable, Bolt-on Steel Fenders
- Serviceable Torsion-axle Swing Arms
- Powder Coat Paint Process including: Frame, Channel, Actuator and Fenders
- D.O.T. Approved Tail Lamps, Stop Lamps, Turn Signal Lamps, Side Marker Lamps
- Weatherproof, Rubber Armored, 3-piece Trailer Light Wiring Harness



TRLR85US

MQ POWER Tandem Axle Trailer

OPTIONAL TRAILER EQUIPMENT

- Bolt-on Electric Brake Coupler Plate with Electric-actuated Drum Brakes (all axles)
- Electric Breakaway Safety Device (electric-actuated brakes)
- Adjustable 2-inch Ball Coupler
- Adjustable 2 5/16-inch Ball Coupler
- Adjustable 3-inch Pintle-eye Coupler
- Rear Stabilizer Stands
- Tongue Mounted Utility Storage Box
- Anti-Theft Wheel Lock
- Spare Tire with Locking Mount

Coupler Options

3" Pintle Eye 20,000 lbs. (9,072 kg) (PRIMED)



#EE36264

2" Ball Coupler 10,000 lbs. (4,536 kg) (PLATED)

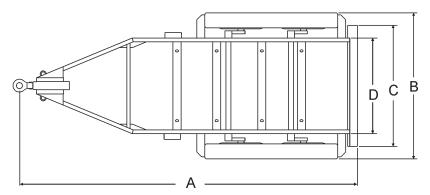


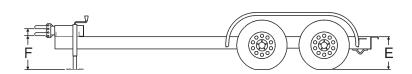
#EE43254

2-5/16" Ball Coupler 14,000 lbs. (6,350 kg) (PLATED)



#EE43253





Trailer Dimensions						
A	В	С	D	E		
				MIN	MAX	
177 in (4,496 mm)	79.5 in (2,019 mm)	70 in (1,778 mm)	57 in (1,448 mm)	22 in (432 mm)	26 in (660 mm)	
Trailer Weight						
1,070 lbs. (184 kg)*						

*Weight is approximate

